


Professional Type

Miniature Style [MF0 Series]



INTRODUCTION

The MFO Series Metal Film Professional Resistors are manufactured using a vacuum sputtering system to deposit multiple layers of mixed metal alloys and passivative materials onto a carefully treated high grade ceramic substrate. After a helical groove has been cut in the resistive layer, tinned connecting leads of electrolytic copper are welded to the end-caps. The resistors are coated with layers of blue color lacquer:

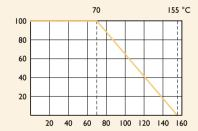
FEATURES

Power Rating	0.4W, 0.6W
Resistance Tolerance	±0.5%, ±1%, ±5%,
T.C.R.	±50ppm/°C

DERATING CURVE

For resistors operated in ambient temperatures above 70°C, power rating must be derated in accordance with the curve below.

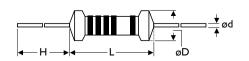
Rated Load (%)



Ambient Temperature (°C)

DIMENSIONS

Unit: mm



STYLE	DIMENSION			
Miniature	L	øD	н	ød
MF0204	3.4±0.3	1.9±0.2	28±2.0	0.45±0.05
MF0207	6.3±0.5	2.4±0.2	28±2.0	0.55±0.05

Note:			

ELECTRICAL CHARACTERISTICS

STYLE	MF0204	MF0207	
Power Rating at 70°C	0.4W	0.6W	
Maximum Working Voltage	250V	350V	
Maximum Overload Voltage	500V	700V	
Voltage Proof	300V	500V	
Resistance Range	I Ω - 10M Ω & 0 Ω for E24 & E96 series value		
Operating Temp. Range	-55°C to +155°C		
Temperature Coefficient	±50ppm/°C		

Note: Special value is available on request

ENVIRONMENTAL CHARACTERISTICS

PERFORMANCE TEST	TEST METHOD	APPRAISE		
Short Time Overload	IEC 60115-1 4.13	2.5 times RCWV for 5 Sec.	±0.25%+0.05 Ω	
Voltage Proof	IEC 60115-1 4.7	in V-block for 60 Sec., test voltage by type	By type	
Temperature Coefficient	IEC 60115-1 4.8	-55°C to +155°C	By type	
Insulation Resistance	IEC 60115-1 4.6	in V-block for 60 Sec.	>10,000M Ω	
Solderability	IEC 60115-1 4.17	235±5°C for 3±0.5 Sec.	95% Min. coverage	
Solvent Resistance of Marking	IEC 60115-1 4.30	IPA for 5±0.5 Min, with ultrasonic	No deterioration of coatings and markings	
Robustness of Terminations	IEC 60115-1 4.16	Direct load for 10 Sec. in the direction of the terminal leads	≥2.5kg (24.5N)	
Periodic-pulse Overload	IEC 60115-1 4.39	4 times RCWV 10,000 cycles (1 Sec. on, 25 Sec. off)	±1.0%+0.05 Ω	
Damp Heat Steady State	IEC 60115-1 4.24	40±2°C, 90-95% RH for 56 days, loaded with 0.1 times RCWV	±1.5%+0.05 Ω	
Endurance at 70°C	IEC 60115-1 4.25	70±2°C at RCWV for 1,000 Hr. (1.5 Hr. on, 0.5 Hr. off)	±1.5%+0.05 Ω	
Temperature Cycling	IEC 60115-1 4.19	-55°C ⇒ Room Temp. ⇒ +155°C ⇒ Room Temp. (5 cycles)	±0.75%+0.05 Ω	
Resistance to Soldering Heat	IEC 60115-1 4.18	260±3°C for 10±1 Sec., immersed to a point 3±0.5mm from the body	±0.25%+0.05 Ω	